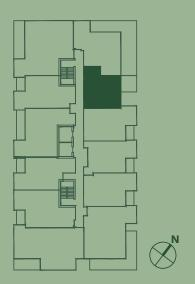
MontVert

SOUTH BUILDING

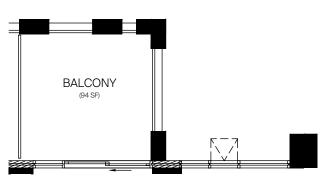
FLOORPLANS

495 SQ.FT.

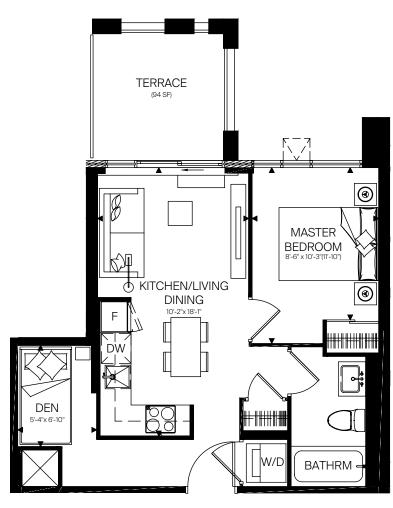
1 BEDROOM + DEN | INTERIOR 495 SQ.FT. | EXTERIOR 94 SQ.FT.



LEVELS 2-3UNITS 205, 305



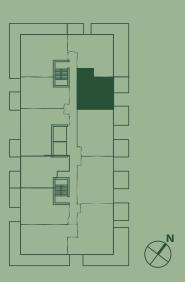
UNIT 305



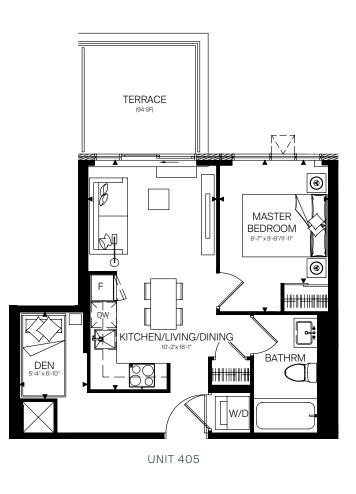
UNIT 205

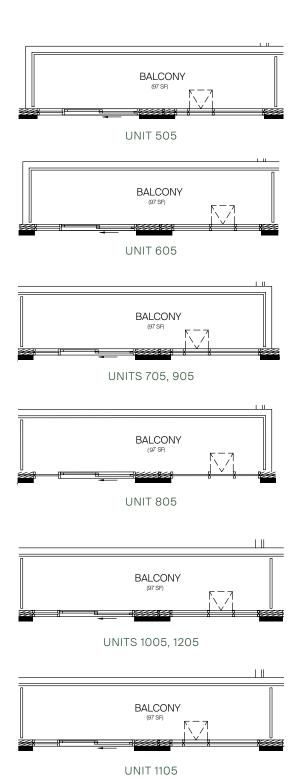
496 SQ.FT.

1 BEDROOM + DEN | INTERIOR 496 SQ.FT. | EXTERIOR 94 SQ.FT. / 97 SQ.FT.



LEVELS 4-12





Plan is not to scale and all illustrations are artist concept only. Dimensions, specifications, layouts and materials are approximate only and are subject to change without notice. Tile patterns may vary. Window size and location may vary. Actual usable floor space may vary from stated floor area. Bulkheads required for mechanical purposes such as kitchen and washroom exhausts and heating and cooling ducts have not been indicated. Balcony location(s) and sizes vary per floor. Furniture and islands shown are displayed for illustration purposes only and are not included in the sale price. Suites are sold unfurnished. E.&O.E.

7

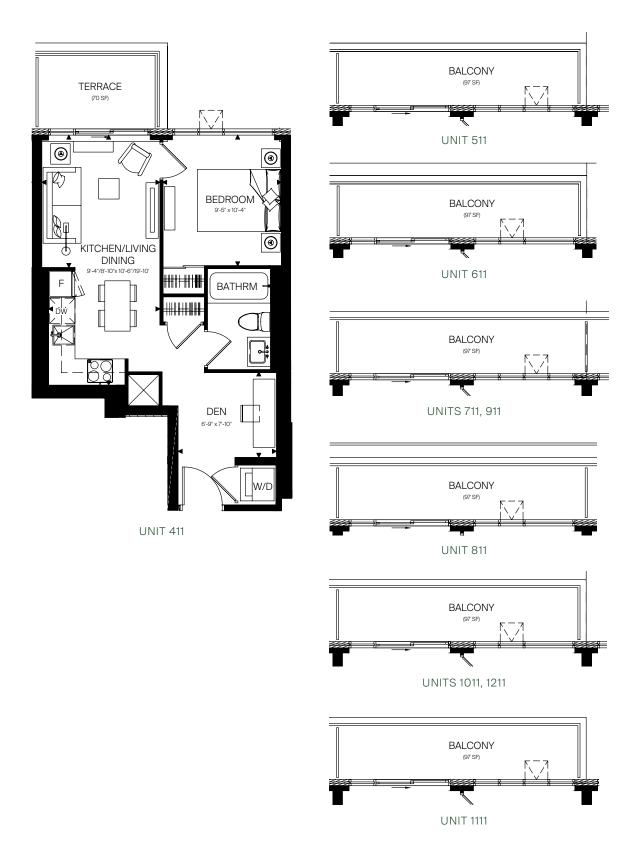
MVS 514

514 SQ.FT.

1 BEDROOM + DEN | INTERIOR 695 SQ.FT. | EXTERIOR 70 SQ.FT. / 97 SQ.FT



LEVELS 4-12



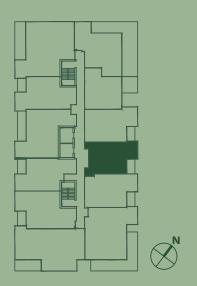
PRIMONT

Plan is not to scale and all illustrations are artist concept only. Dimensions, specifications, layouts and materials are approximate only and are subject to change without notice. Tile patterns may vary. Window size and location may vary. Actual usable floor space may vary from stated floor area. Bulkheads required for mechanical purposes such as kitchen and washroom exhausts and heating and cooling ducts have not been indicated. Balcony location(s) and sizes vary per floor. Furniture and islands shown are displayed for illustration purposes only and are not included in the sale price. Suites are sold unfurnished. E.&O.E.

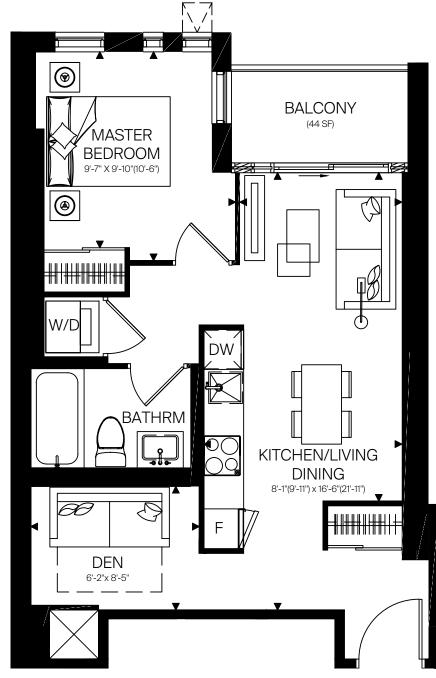
ç

537 SQ.FT.

1 BEDROOM + DEN | INTERIOR 537 SQ.FT. | EXTERIOR 44 SQ.FT.



LEVELS 2-3UNITS 207, 307



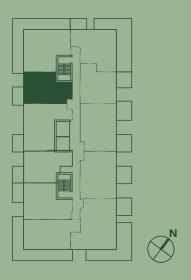
PRIMONT

UNITS 207, 307

MVS 540

540 SQ.FT.

1 BEDROOM + DEN | INTERIOR 540 SQ.FT. | EXTERIOR 48 SQ.FT. / 77 SQ.FT. / 97 SQ.FT.



LEVELS 4-12



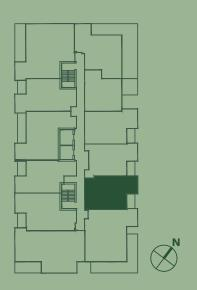
Plan is not to scale and all illustrations are artist concept only. Dimensions, specifications, layouts and materials are approximate only and are subject to change without notice. Tile patterns may vary. Window size and location may vary. Actual usable floor space may vary from stated floor area. Bulkheads required for mechanical purposes such as kitchen and washroom exhausts and heating and cooling ducts have not been indicated. Balcony location(s) and sizes vary per floor. Furniture and islands shown are displayed for illustration purposes only and are not included in the sale price. Suites are sold unfurnished. E.&O.E.

13

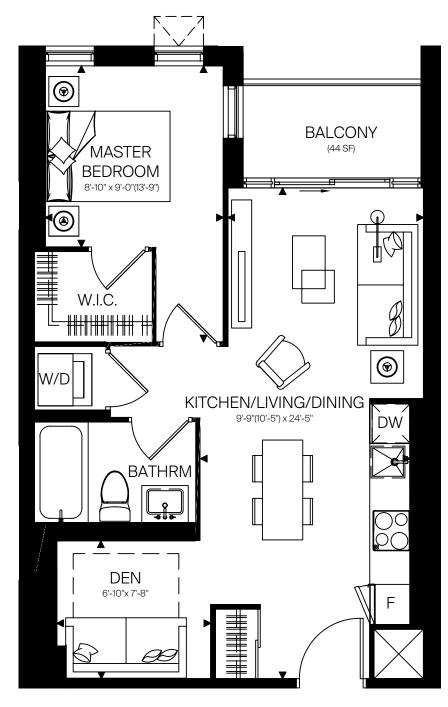
MVS 576

576 SQ.FT.

1 BEDROOM + DEN | INTERIOR 576 SQ.FT. | EXTERIOR 44 SQ.FT.



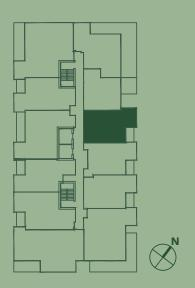
LEVELS 2-3UNITS 208, 308



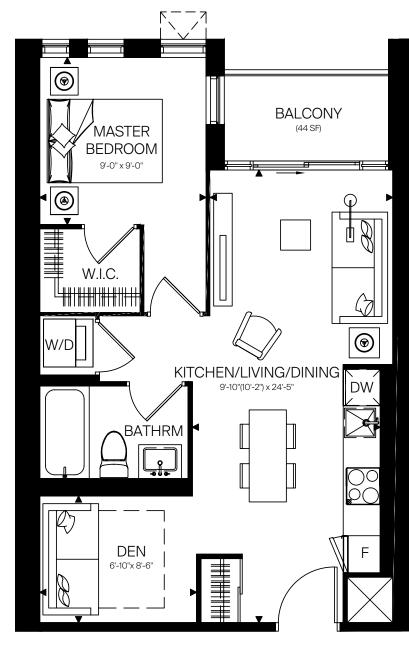
UNITS 208, 308

581 SQ.FT.

1 BEDROOM + DEN | INTERIOR 581 SQ.FT. | EXTERIOR 44 SQ.FT.



LEVELS 2-3UNITS 206, 306



UNITS 206, 306

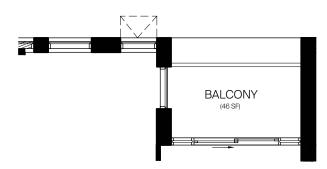


586 SQ.FT.

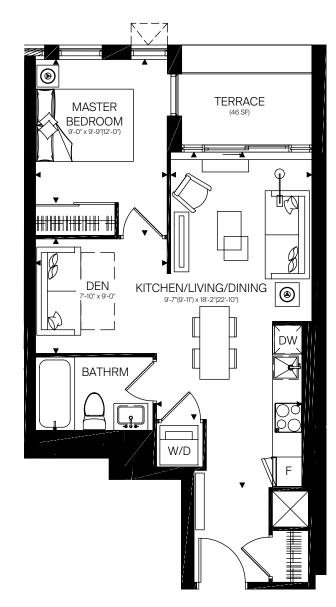
1 BEDROOM + DEN | INTERIOR 586 SQ.FT. | EXTERIOR 46 SQ.FT.



LEVELS 2-3UNITS 212, 312



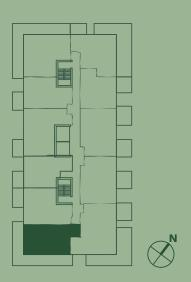
UNIT 312



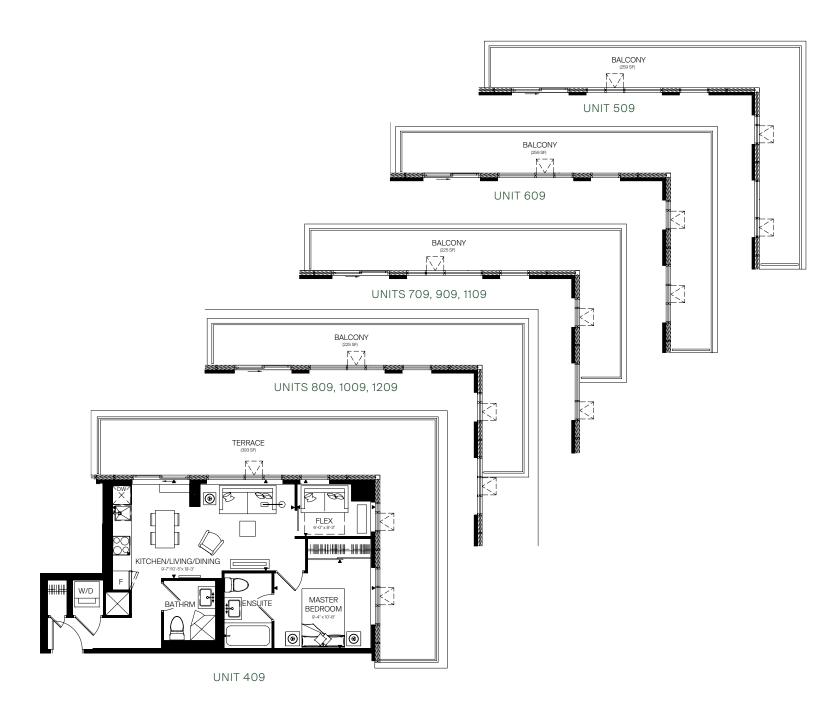
UNIT 212

593 SQ.FT.

1 BEDROOM + FLEX | INTERIOR 593 SO ET | EXTERIOR 393 SO ET / 225 SO ET / 259 SO ET



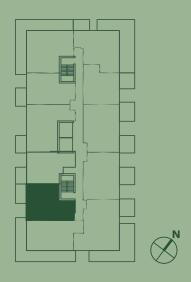
LEVELS 4-12



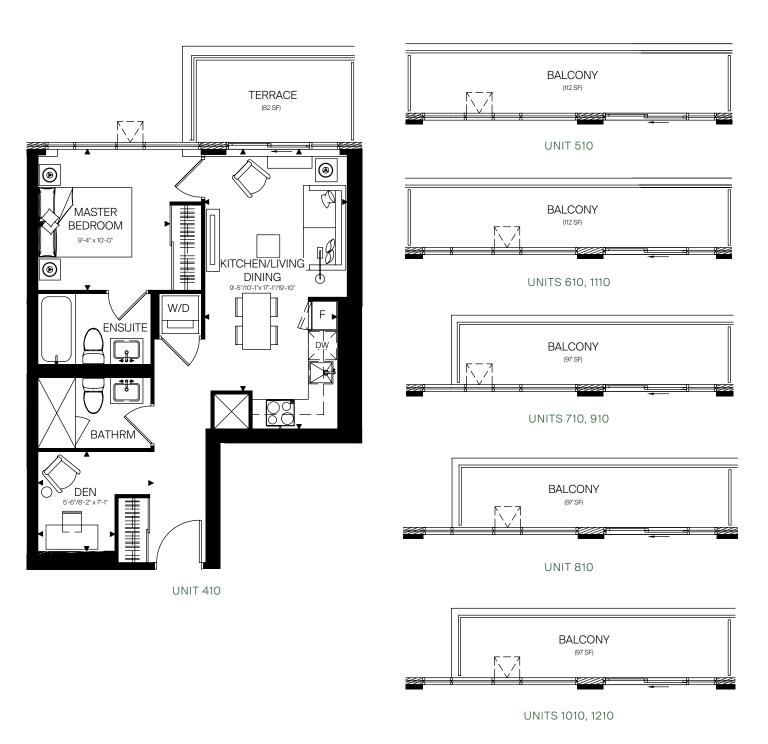
MVS 599

599 SQ.FT.

1 BEDROOM + DEN | INTERIOR 599 SQ.FT. | EXTERIOR 82 SQ.FT. / 97 SQ.FT. / 112 SQ.FT.

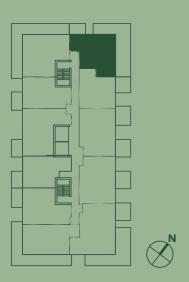


LEVELS 4-12

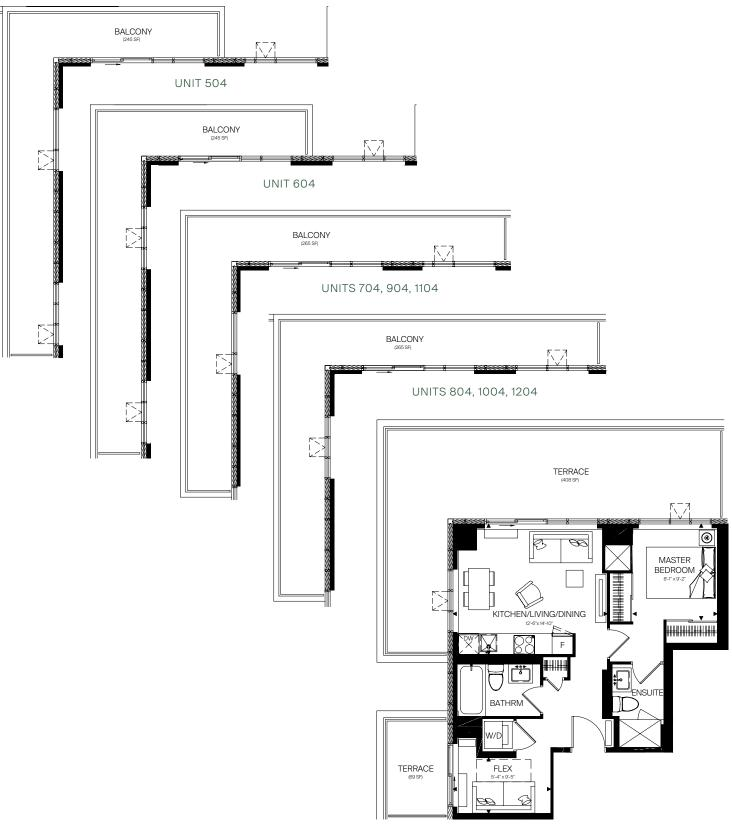


600 SQ.FT.

1 BEDROOM + FLEX | INTERIOR 600 SQ.FT. | EXTERIOR 408+69 SQ.FT. / 245 SQ.FT. / 265 SQ.FT.



LEVELS 4-12UNITS 404, 504, 604, 704, 804, 904, 1004, 1104, 1204

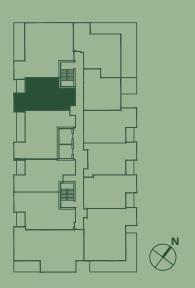


UNIT 404

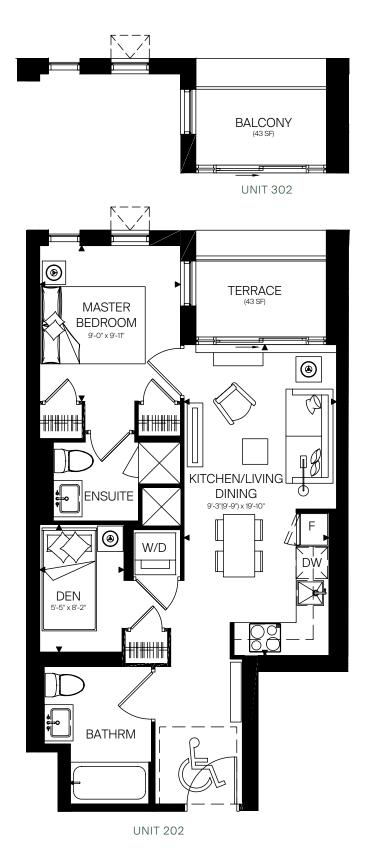
MVS 619

619 SQ.FT.

1 BEDROOM + DEN | INTERIOR 619 SQ.FT. | EXTERIOR 43 SQ.FT.



LEVELS 2-3UNITS 202, 302



646 SQ.FT.

2 BEDROOMS | INTERIOR 646 SQ.FT. | EXTERIOR 112+103 SQ.FT. / 97 SQ.FT.



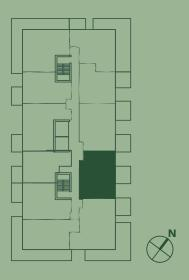
LEVELS 4-12
UNITS 406 506 606 706 806 906 1006 1106 1206



MVS 648

648 SQ.FT.

2 BEDROOMS | INTERIOR 648 SQ.FT. | EXTERIOR 103 SQ.FT. / 145 SQ.FT.



LEVELS 4-12



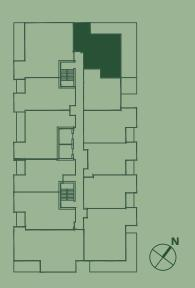
Plan is not to scale and all illustrations are artist concept only. Dimensions, specifications, layouts and materials are approximate only and are subject to change without notice. Tile patterns may vary. Window size and location may vary. Actual usable floor space may vary from stated floor area. Bulkheads required for mechanical purposes such as kitchen and washroom exhausts and heating and cooling ducts have not been indicated. Balcony location(s) and sizes vary per floor. Furniture and islands shown are displayed for illustration purposes only and are not included in the sale price. Suites are sold unfurnished. E.&O.E.

UNIT 1107

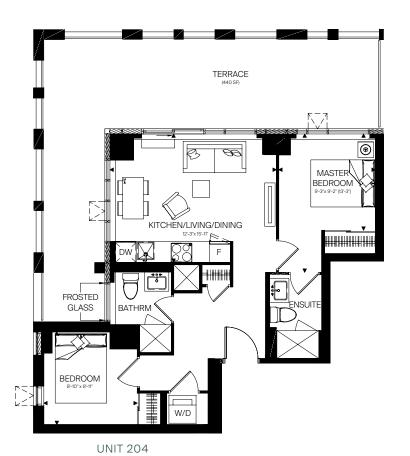
MVS 668

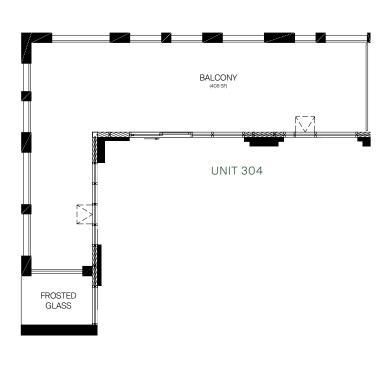
668 SQ.FT.

2 BEDROOMS | INTERIOR 668 SQ.FT. | EXTERIOR 440 SQ.FT. / 408 SQ.FT.



LEVELS 2-3

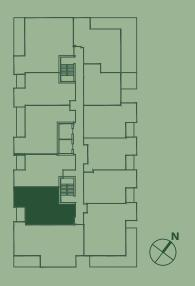




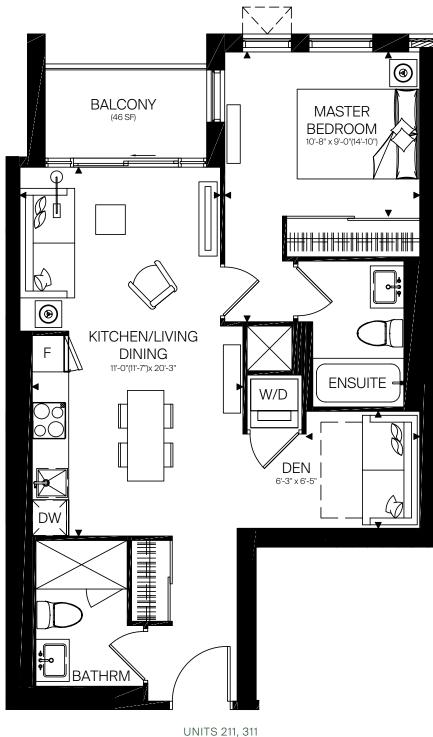
MVS 681

681 SQ.FT.

1 BEDROOM + DEN | INTERIOR 681 SQ.FT. | EXTERIOR 46 SQ.FT.



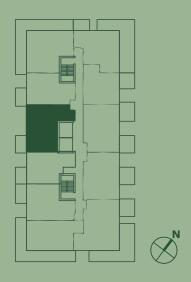
LEVELS 2-3UNITS 211, 311



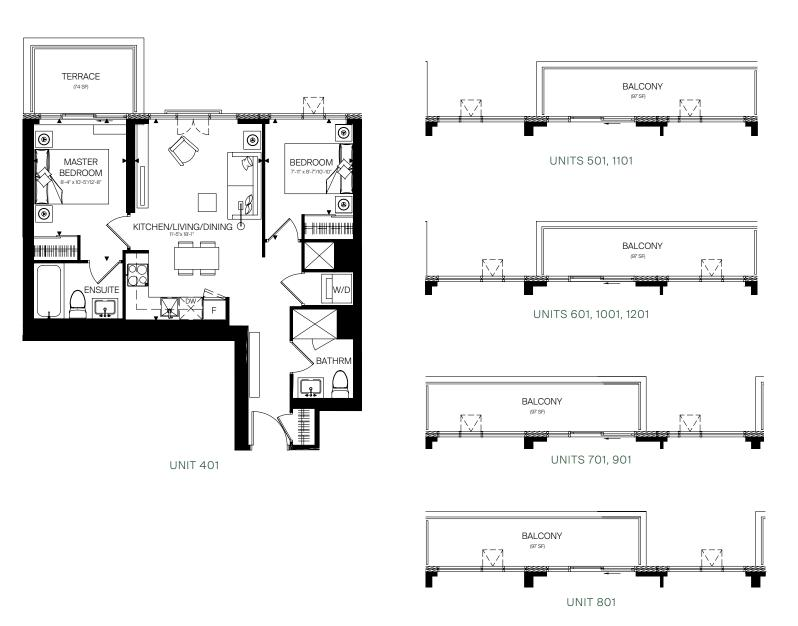
MVS 695

695 SQ.FT.

2 BEDROOMS | INTERIOR 695 SQ.FT. | EXTERIOR 74 SQ.FT. / 97 SQ.FT.



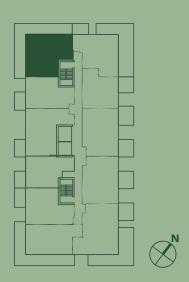
LEVELS 4-12



MVS 693

693 SQ.FT.

2 BEDROOMS | INTERIOR 693 SQ.FT. | EXTERIOR 430 SQ.FT. / 296 SQ.FT. / 248 SQ.FT.



LEVELS 4-12



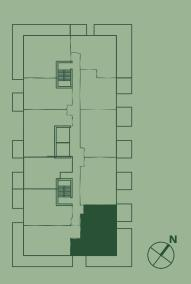
Plan is not to scale and all illustrations are artist concept only. Dimensions, specifications, layouts and materials are approximate only and are subject to change without notice. Tile patterns may vary. Window size and location may vary. Actual usable floor space may vary from stated floor area. Bulkheads required for mechanical purposes such as kitchen and washroom exhausts and heating and cooling ducts have not been indicated. Balcony location(s) and sizes vary per floor. Furniture and islands shown are displayed for illustration purposes only and are not included in the sale price. Suites are sold unfurnished. E.&O.E.

UNIT 403

BEDROOM

759 SQ.FT.

2 BEDROOMS | INTERIOR 759 SQ FT | EXTERIOR 103+351 SQ FT / 174 SQ FT / 223 SQ FT / 271 SQ FT



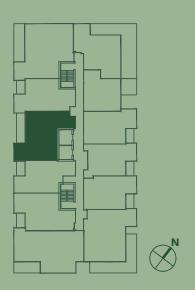
LEVELS 4-12

LINITS 408 508 608 708 808 908 1008 1108 1208

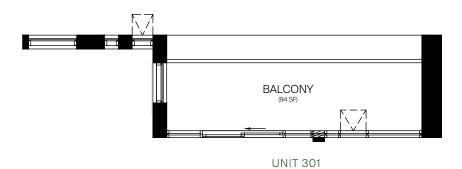


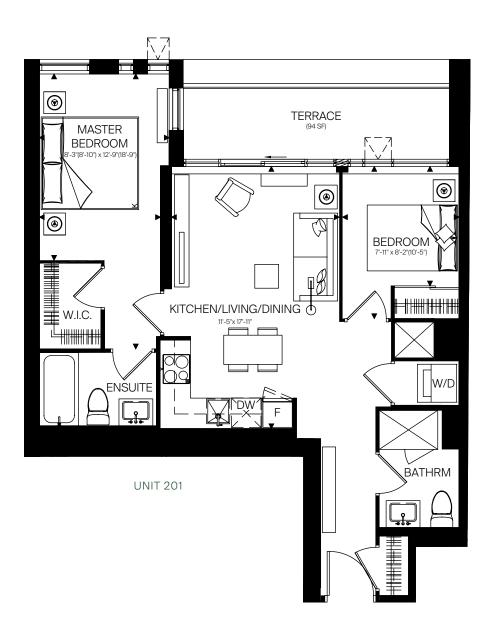
769 SQ.FT.

2 BEDROOMS | INTERIOR 769 SQ.FT. | EXTERIOR 94 SQ.FT.



LEVELS 2-3UNITS 201, 301

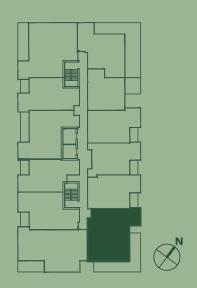




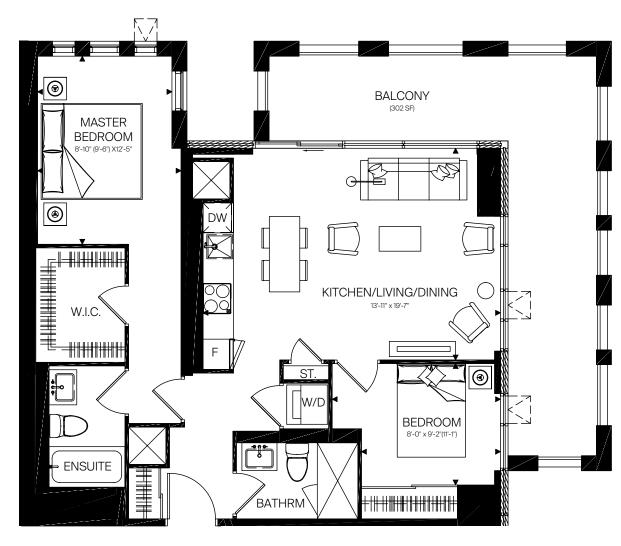
MVS 855

855 SQ.FT.

2 BEDROOMS | INTERIOR 855 SQ.FT. | EXTERIOR 302 SQ.FT.



LEVELS 2-3

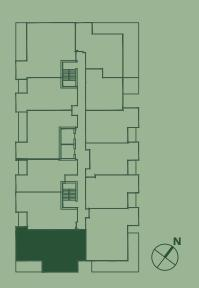


UNITS 209, 309

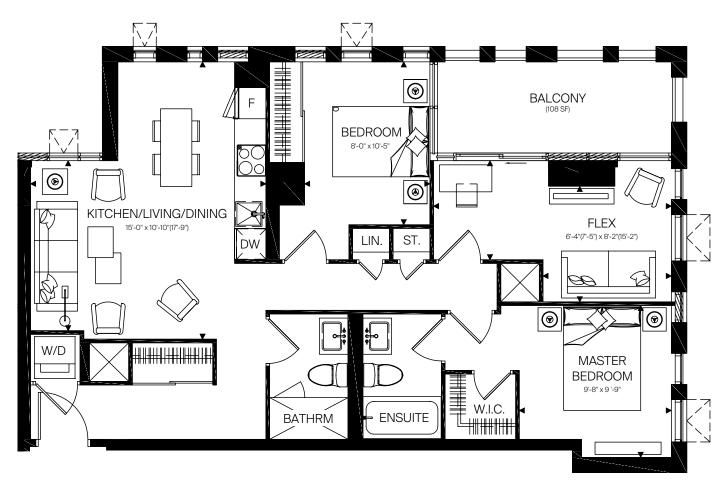
MVS 946

946 SQ.FT.

2 BEDROOMS + FLEX | INTERIOR 946 SQ.FT. | EXTERIOR 108 SQ.FT.



LEVELS 2-3UNITS 210, 310

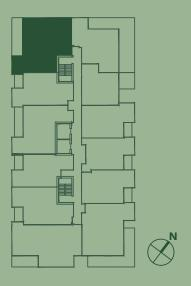


UNITS 210, 310

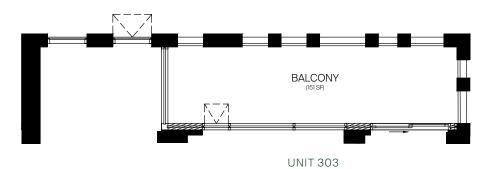
MVS 965

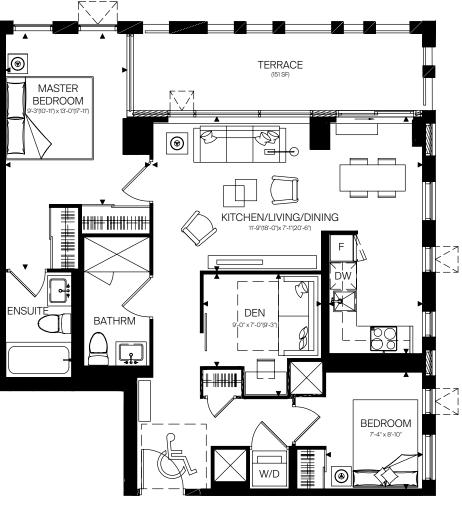
965 SQ.FT.

2 BEDROOMS + DEN | INTERIOR 965 SQ.FT. | EXTERIOR 151 SQ.FT.



LEVELS 2-3





UNIT 203



